Popesso P.

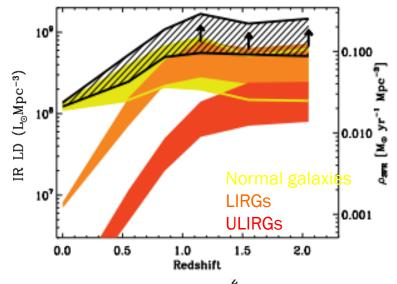
and

Ziparo F., Biviano A., Finoguenov A., Salvato M., Altieri B., Santos J., and the PEP, GOODS-H and XMM2235 teams

A STAR FORMATION OASIS IN THE MIDDLE OF A CLUSTER DESERT

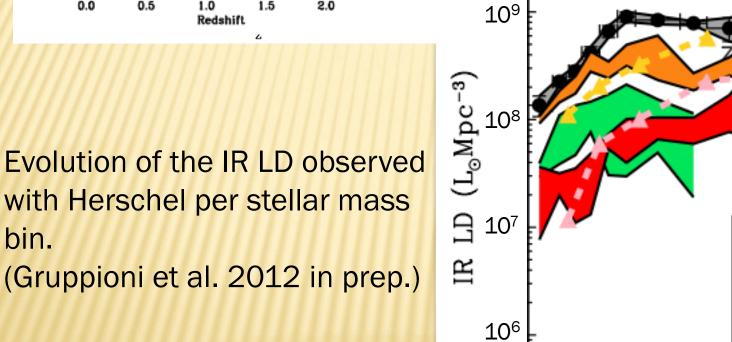
WHY SUCH A STRANGE TITLE?

- The Star Formation Rate (SFR)-density relation in the local Universe is a clear anti-correlation (Gomez et al. 2003)
- * As we approach the epoch when the quiescent behemoths, typical of cluster and group cores, should be forming the bulk of their stars at $z \ge 1.5$ ("*cluster desert"*), the relation between star formation activity and environment should progressively reverse.



bin.

Evolution of the IR Luminosity density (Magnelli et al. 2009)



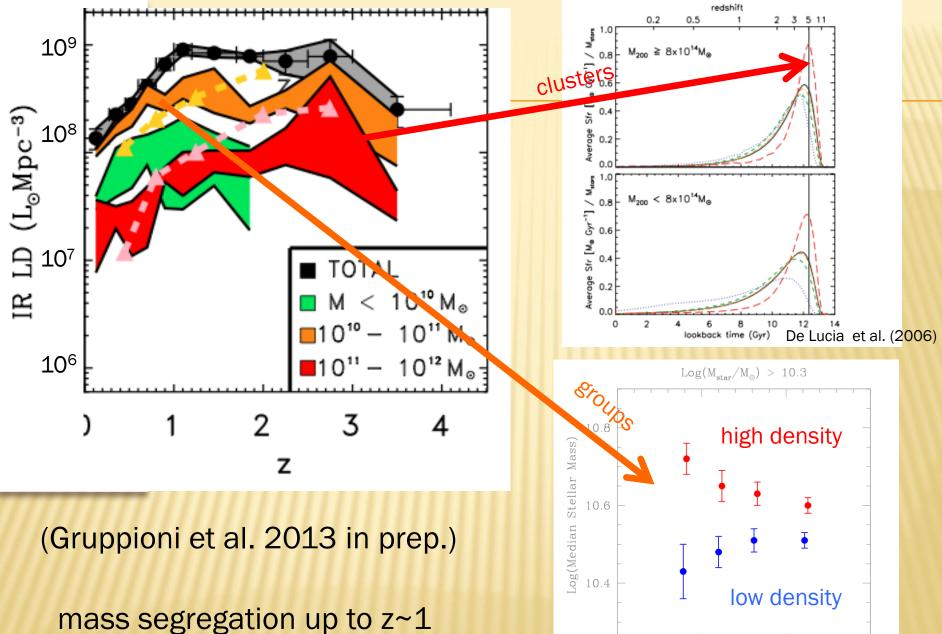
2

OTAL

3

 $0^{10} M_{\odot}$

Mo



0.5

Redshift

1.5

(Scodeggio et al. 2008, VVDS survey)

THE GROUP AND CLUSTER SAMPLE

The quenching epoch:

- + <u>35 groups</u> at 0.1< z <1.6 ($<M_{200}>~ 2\times 10^{13} M_{\odot}$) observed with PACS in the ECDFS, GOODS and COSMOS fields as part of the PEP (PI:D. Lutz) and GOODS-H (PI: D. Elbaz) surveys
- + <u>8 clusters</u> at 0.1< z < 0.8 ($<M_{200}>\sim 5\times 10^{14} M_{\odot}$) observed with PACS as part of the PEP (PI:D. Lutz)
- + Observations and analysis completed (high spectroscopic coverage)

* The cluster desert:

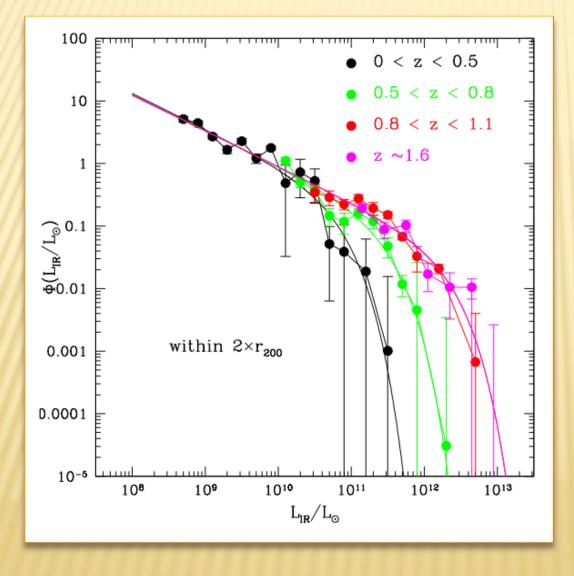
- + 100 h of PACS observation of <u>8 systems</u> at 1.5< z <1.9 with M₂₀₀ ranging from 8×10¹³ to 8×10¹⁴ M_{\odot} ("A star formation oasis in the middle of a cluster desert", PI: P. Popesso)
- Observations completed, analysis in progress (poor spectroscopic coverage)

X-ray selected sample!!!

AIM OF THE PROJECT

- Define the group and clusters IR Luminosity function to estimate structure contribution to the evolution of the IR LD
 - + IR luminosity function
 - + Evolution of the total SF per halo mass
- Comparison between group, cluster and field galaxy population SF activity to quantify evolution of the SF quenching
 - + SFR-density relation
 - + MS of (cluster) group and field galaxies

THE GROUP IR LUMINOSITY FUNCTION

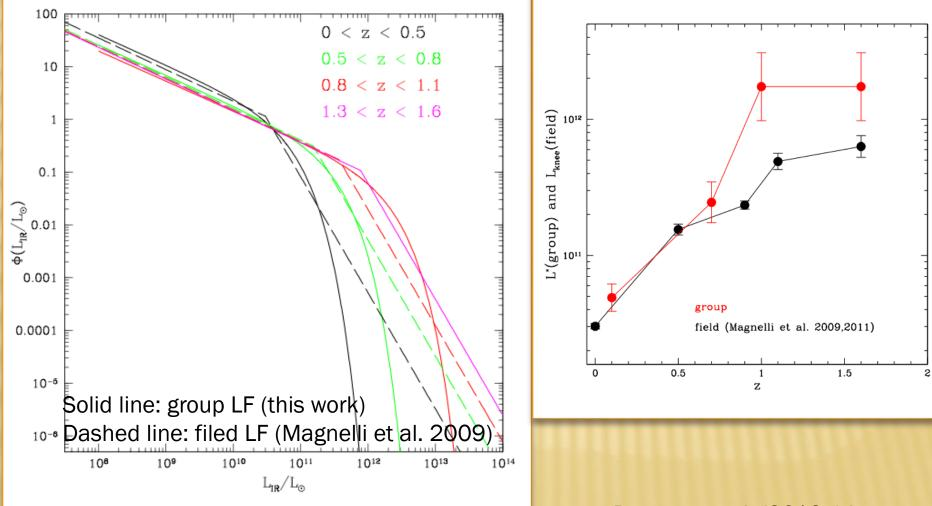


• IR luminosities derived with Herschel-PACS data

- Only spectroscopic
 members
- Composite LF obtained per redshift bin by stacking individual group LF (Colles 1980 method).
- faint-end slope fitted only in the low redshift bin

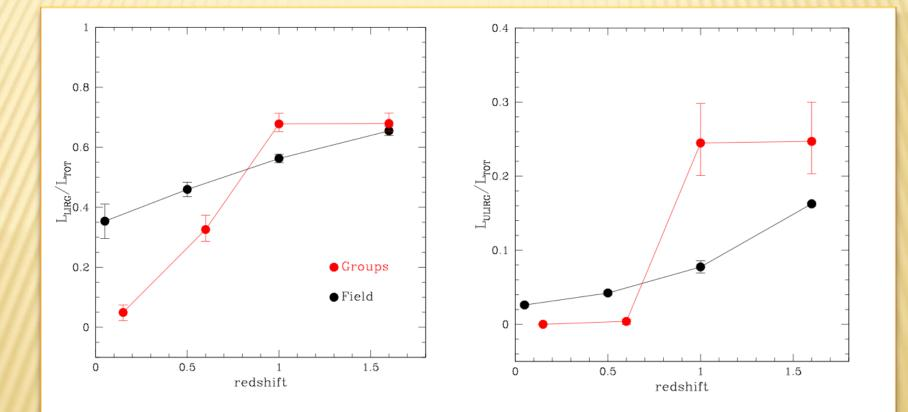
Popesso et al. (2012a) in prep.

GROUPS LF VS. FIELD LF



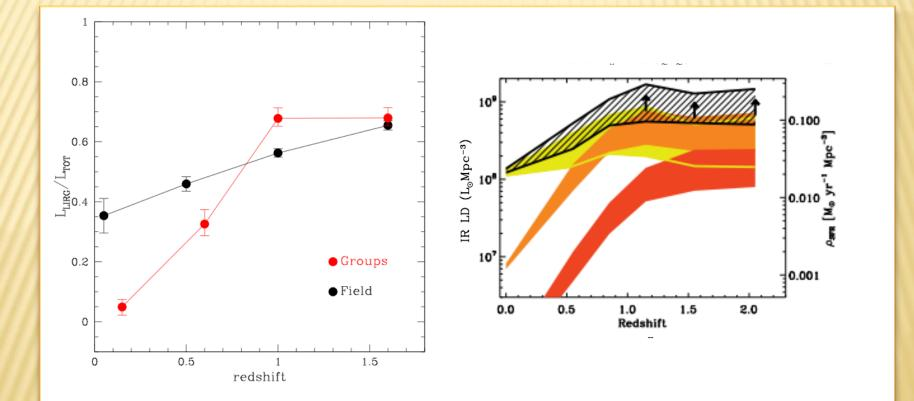
Popesso et al. (2012a) in prep.

EVOLUTION OF THE (U)LIRG FRACTION

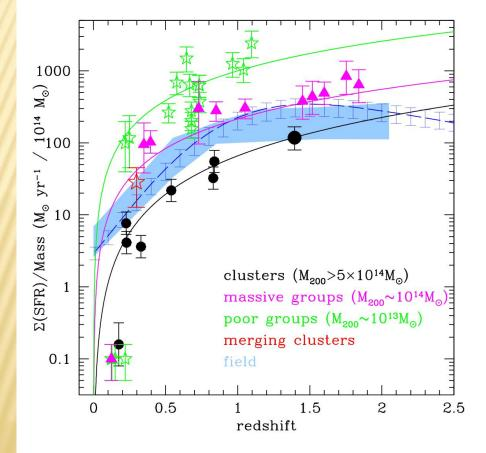


Popesso et al. (2012a) in prep.

EVOLUTION OF THE (U)LIRG FRACTION



can the quenching phase be due to the lower and lower contribution of group LIRG below $z\sim1?$



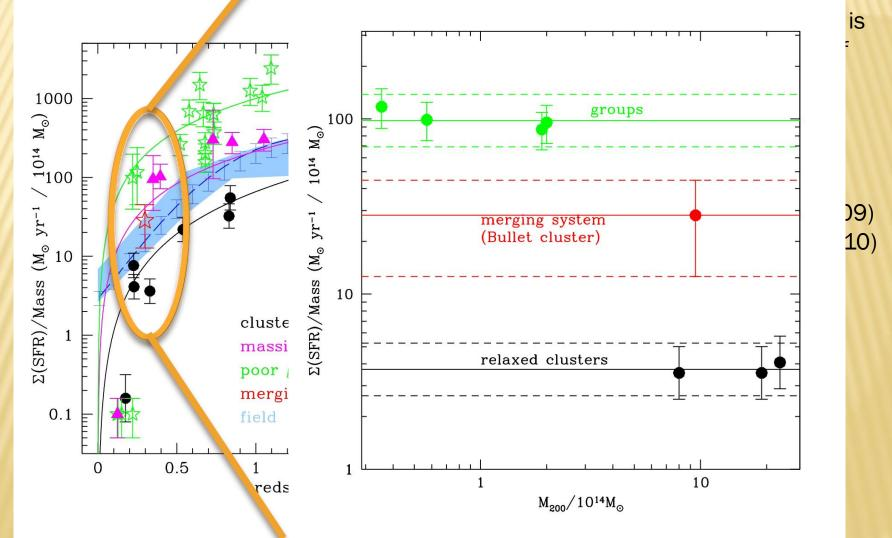
•Total SFR per structure is estimated as the sum of the SF of LIRG spectroscopic members within r_{200}

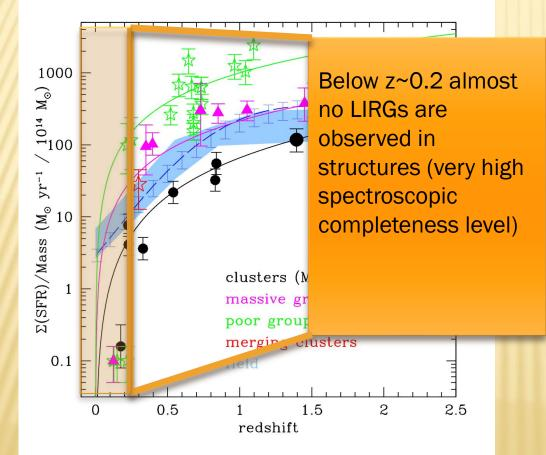
field relation is derived from Magnelli et al. (2009) and Gruppioni et al. (2010)
SFRD multiply by the comoving density

• merging system is the Bullet cluster

Popesso et al. (2012) and (2012b) in prep.







•Total SFR per structure is estimated as the sum of the SF of LIRG spectroscopic members within R_{200}

field relation is derived from Magnelli et al. (2009) and Gruppioni et al. (2010)
SFRD multiply by the comoving density

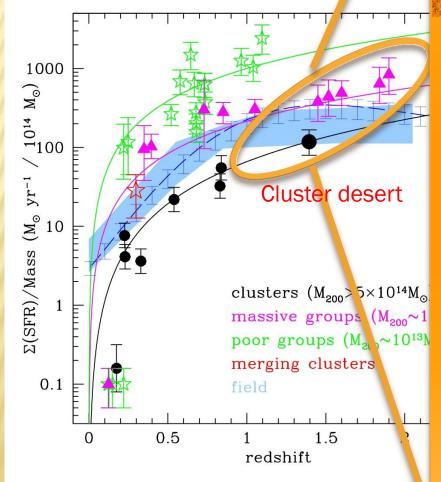
• merging system is the Bullet cluster

Popesso et al. (2012) and (2012b) in prep.

Aravena et al.(2012) Z=1.518 COSMOS Finoguenov et al.(2012), in prep. Z=1.450 COSMOS

Finoguenov et al.(2012) in prep Z=1.84 COSMOS

EVOLUTION OF THE SFR



Herschel-PACS observations down to the LIRG flux limit at the system redshift. Kurk et al.(2007) Z=1.618 G00DS-S

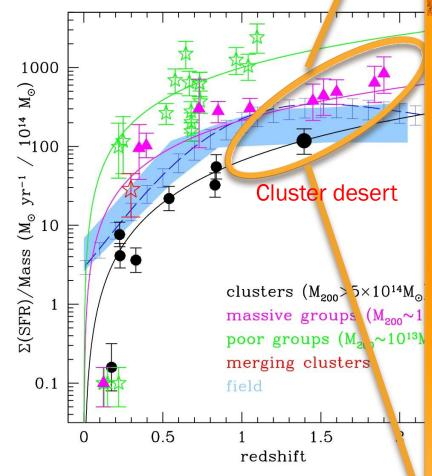
Henry et al.(2010) Z=1.753 Lockman Hole

Mullis et al.(2005) XMMJ 2235-.32557 Z=1.394

Popesso et al. (2012b) in prep.

Aravena et al.(2012) Z=1.518 COSMOS Finoguenov et al.(2012), in prep. Z=1.450 COSMOS Finoguenov et al.(2012) in prep Z=1..84 COSMOS

EVOLUTION OF THE SFR



Herschel-PACS observations down to the LIRG flux limit at the system redshift. Kurk et al.(2007) Z=1.618 G00DS-S

z_spec members Henry et al.(2010) Z=1.753 Lockman Hole

Mullis et al.(2005) XMMJ 2235-.32557 Z=1.394

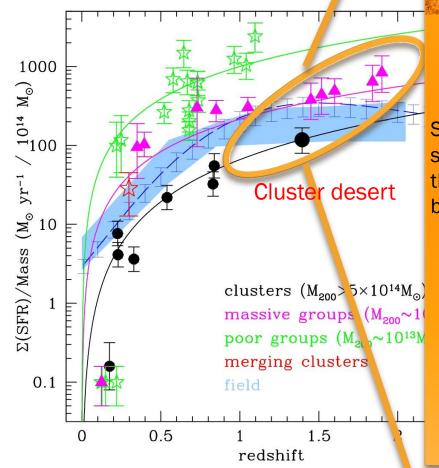
See also the poster of J. Santos on XMM2235

z_spec members

Popesso et al. (2012b) in prep.

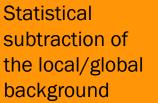
Aravena et al.(2012) Z=1.518 COSMOS Finoguenov et al.(2012), in prep. Z=1.450 COSMOS Finoguenov et al.(2012) in prep Z=1..84 COSMOS

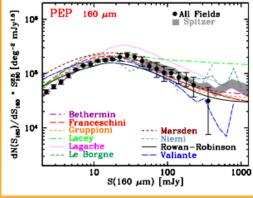
EVOLUTION OF THE SFR



Kurk et al.(2008) Z=1.618 GOODS-S

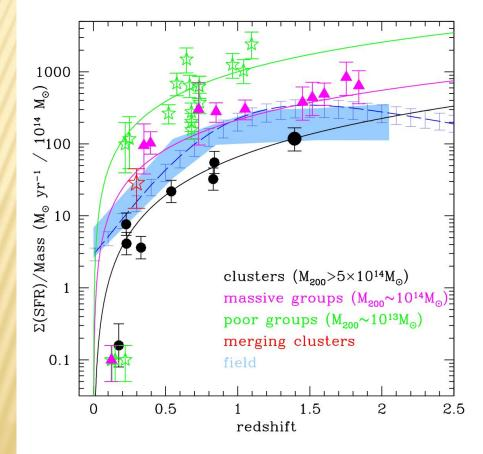
Henry et al.(2010) Z=1.753 Lockman Hole

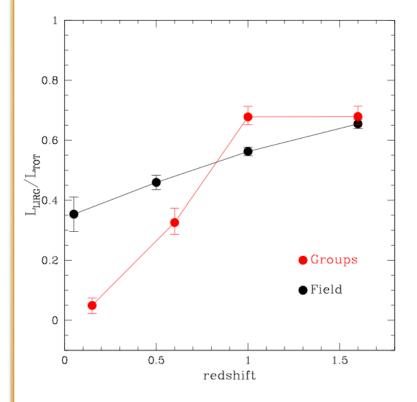




Berta et al. (2010)

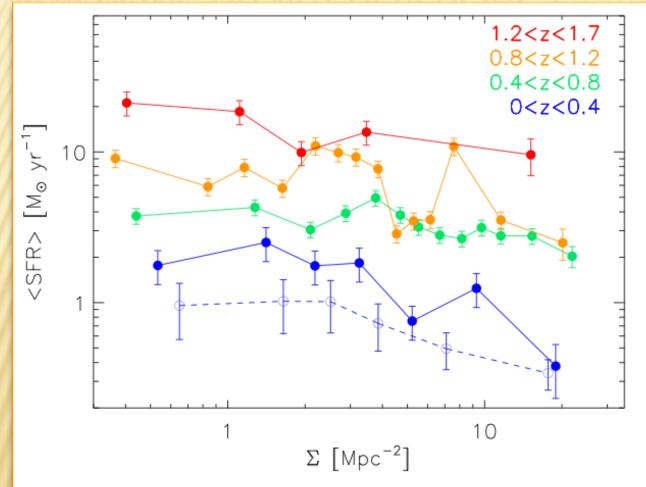
Mullis et al.(2005) XMMJ 2235-.32557 Z=1.394





Popesso et al. (2012) and (2012b) in prep.

THE SFR-DENSITY RELATION: REVERSING OR NOT REVERSING?



•SFR-density relation in the ECDFS+GOODS-N field

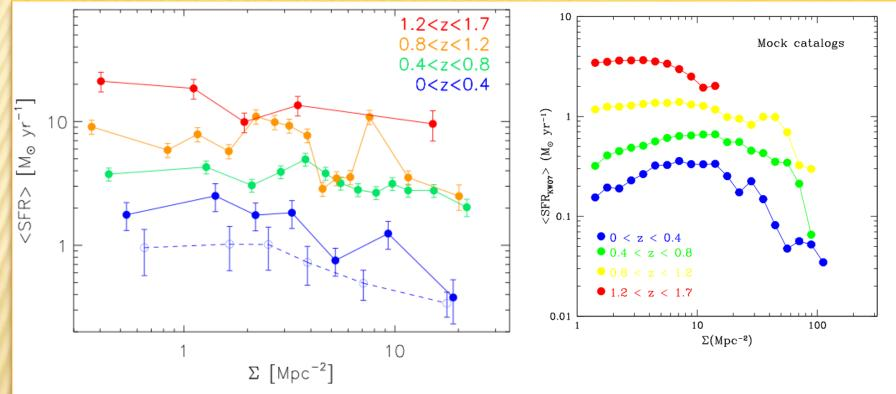
• all galaxies with mass > $10^{10} M_{\odot}$

• SFR derived from IR fluxes for all Main Sequence galaxies

•SFR derived via SED fitting for quiescent galaxies

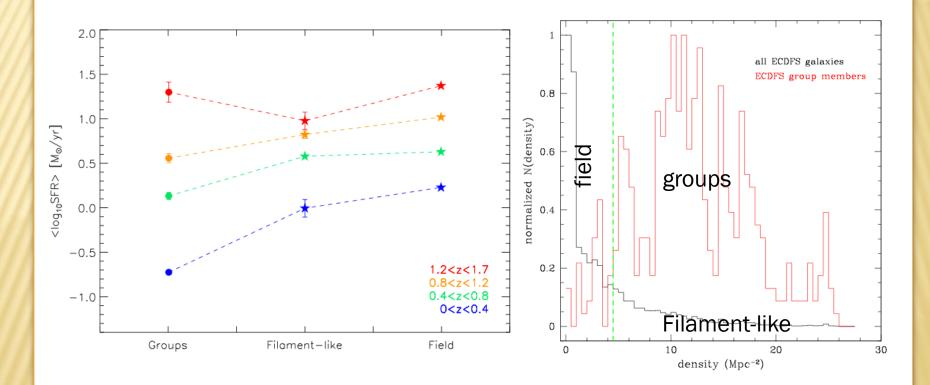
See also Poster of F. Ziparo Nr 30

THE SFR-DENSITY RELATION: REVERSING OR NOT REVERSING?



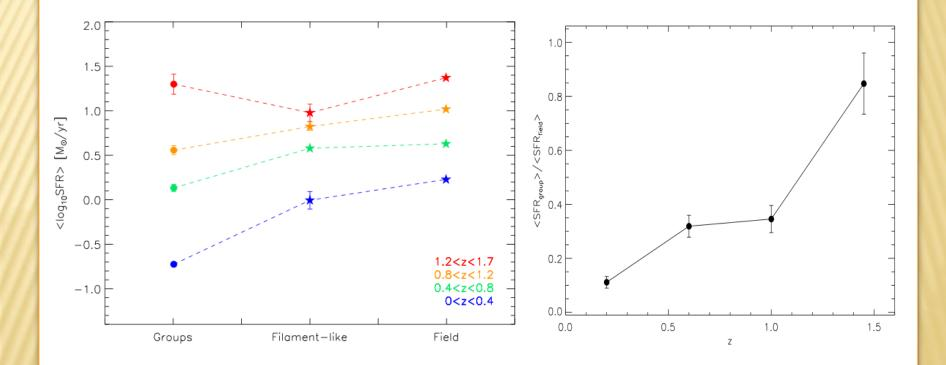
No reversal of the SFR-density relation up to $z\sim 1.6$ in agreement with Kitzbichler & White (2007, Millennium Simulation)

SFR-DENSITY RELATION: A DYNAMICAL APPROACH



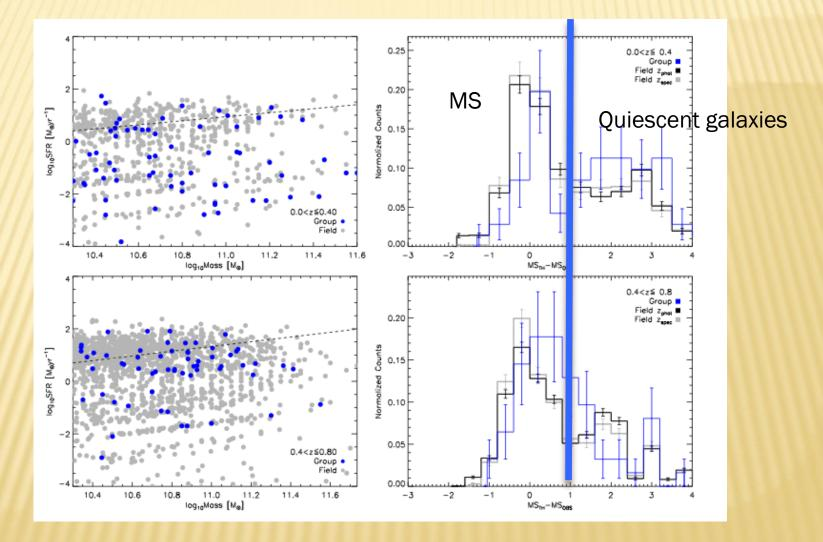
Environment defined via dynamical properties rather than density

SFR-DENSITY RELATION: A DYNAMICAL APPROACH

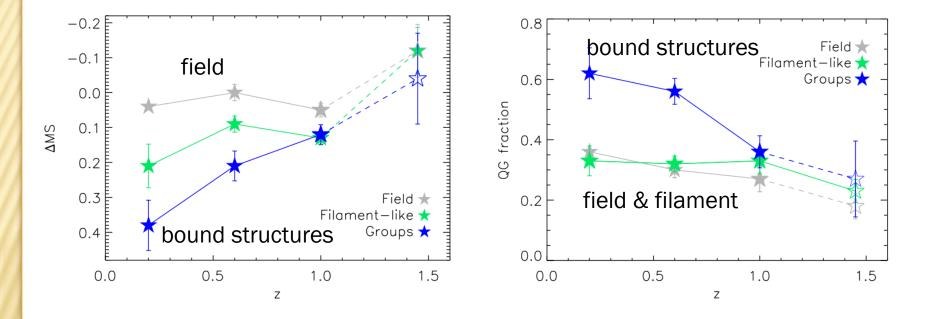


Environment defined via dynamical properties rather than density

THE SFR-STELLAR MASS PLANE: LOCATION OF GROUP GALAXIES



HALO MASS DEPENDENCE OF SF QUENCHING



- We observe quenching of SF in group galaxies with respect to galaxies at the same density but in unbound structures (filament)
- Quenching is not density dependent but DM halo dependent Ziparo et al. (2012) in prep.

CONCLUSIONS

- ★ As shown by the evolution of the group IR LF and the SFR-density relation through our novel "dynamical approach", the group galaxy population become similar to the field galaxy population by z ~1
- The LIRG fraction in groups drops at z < 1 similarly to the contribution of the LIRG population to the IR LD. Is there a link?
- Clusters and groups show similar and higher level of SF activity per halo mass with respect to the field in the so called cluster desert
- The "traditional" SFR-density relation does not reverse up to z~1, at maximum it flattens
- The evolution of the galaxy SF activity must be related more to the parent halo mass rather than the local galaxy density
- We observe both a quenching of SF in group star forming galaxies (offset below the MS at z<~1) and a fast evolution of the galaxy type mix with respect to other environments