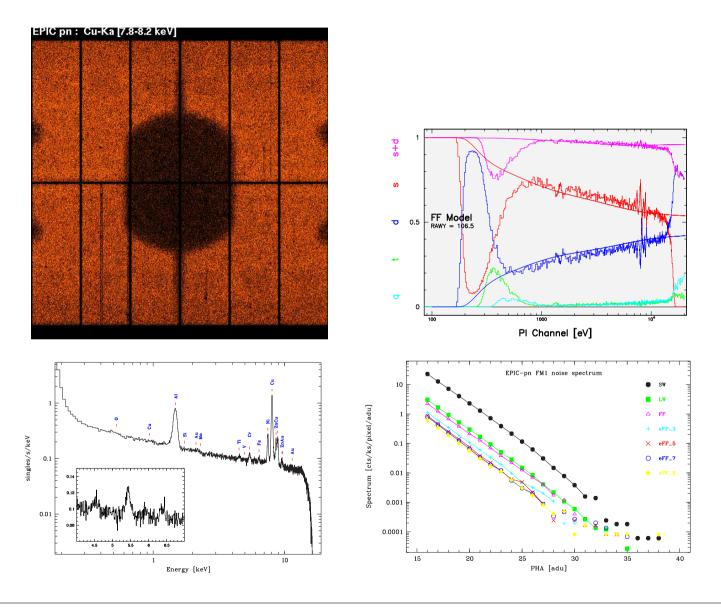
EPIC-pn background: general remarks



What is "background"?

Background ...

is everything ...

but the target

Therefore there is a lot of background to be considered!

EPIC-pn background items

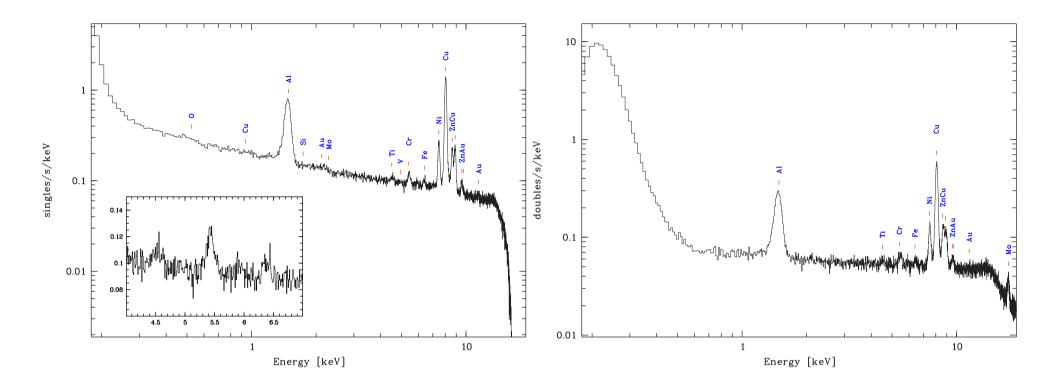
- particle induced background
- detector (read-out) noise
- noisy pixels and columns
- soft proton background
- out-of-time events
- cosmic X-ray background
- solar wind X-ray background
- single reflections

EPIC background workshop in Milano (6-8 Oct 2003)

The Menu: what is it all about

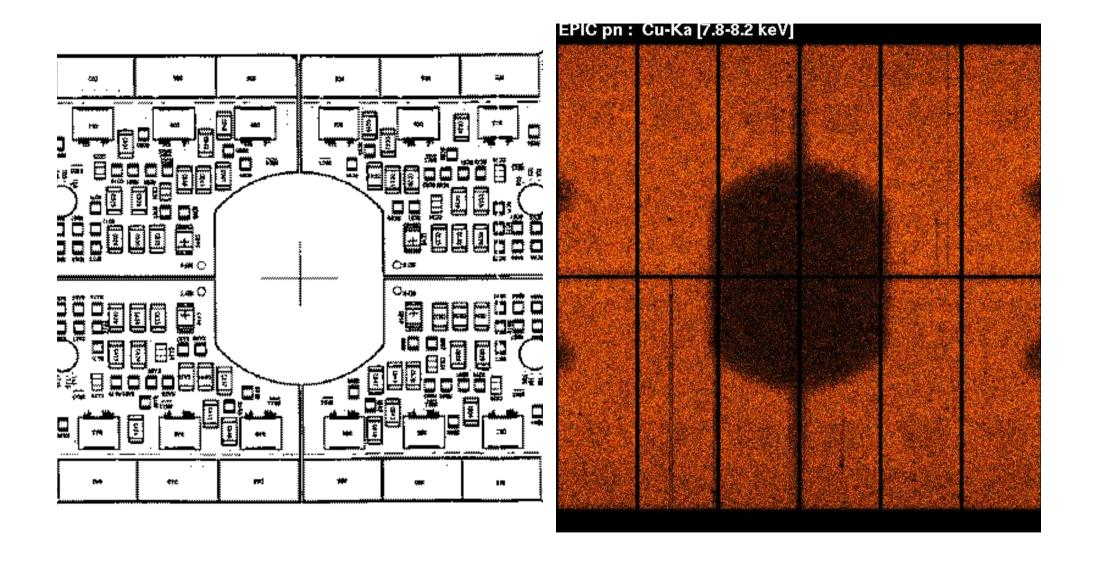
- particle induced background
- detector noise
- soft proton background
- out-of-time events
- cosmic X-ray background

EPIC-pn: Closed filter observation



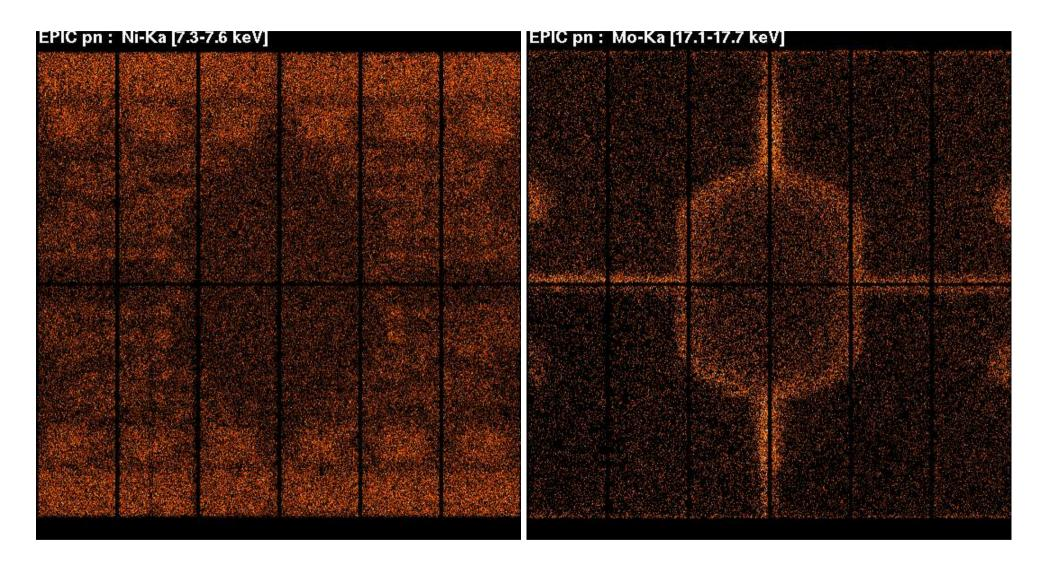
singles, doubles, 313 ks, FF mode Al-K, Ni-K, Cu-K, Zn-K, Mo-K Ti-K, Cr-K, Fe-K, Au-L Mo-K only in doubles, line position better than 0.3% background higher than in MOS (factor 2-4) could "easily" be reduced (factor ~ 5 , graded shielding)

EPIC-pn: particle induced background

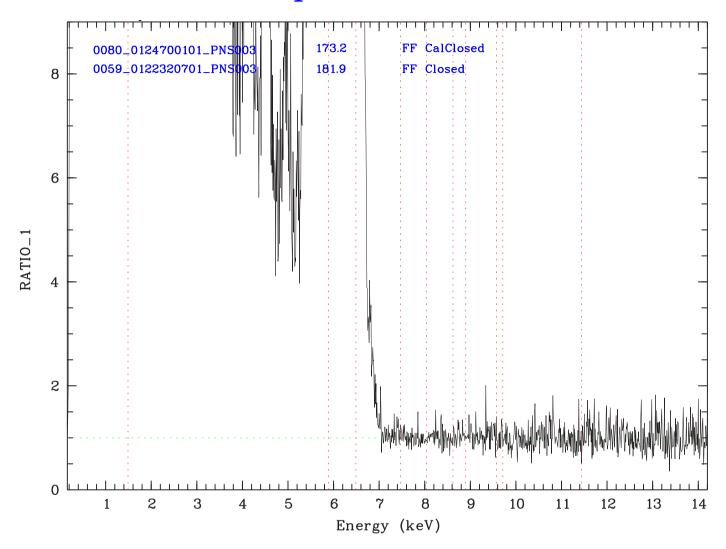


Printed circuit board: Cu + Mo (Ni + Au)

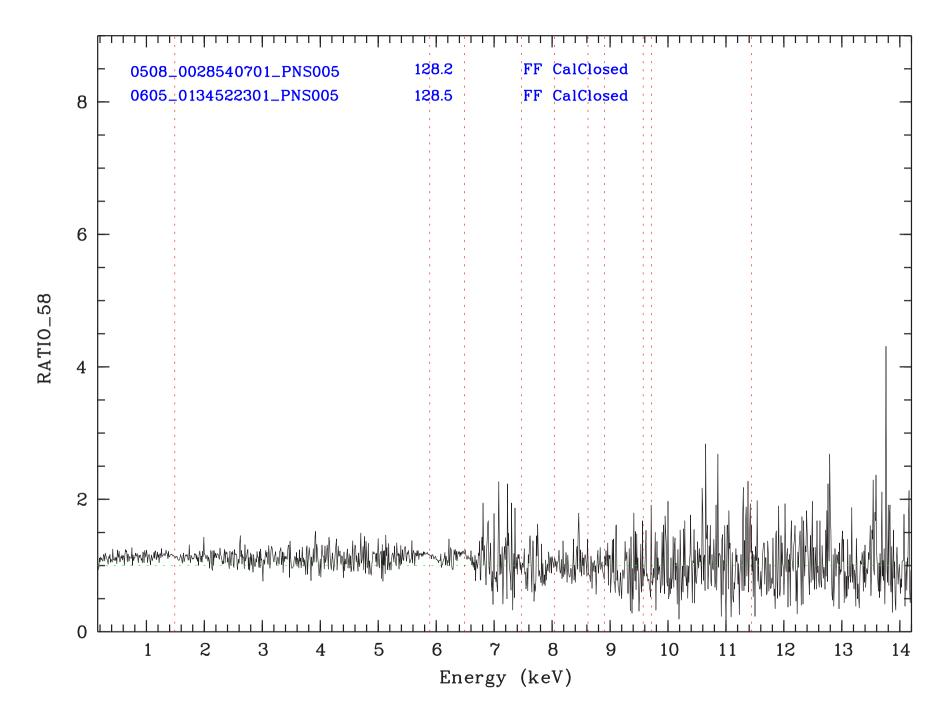
EPIC-pn: particle induced background

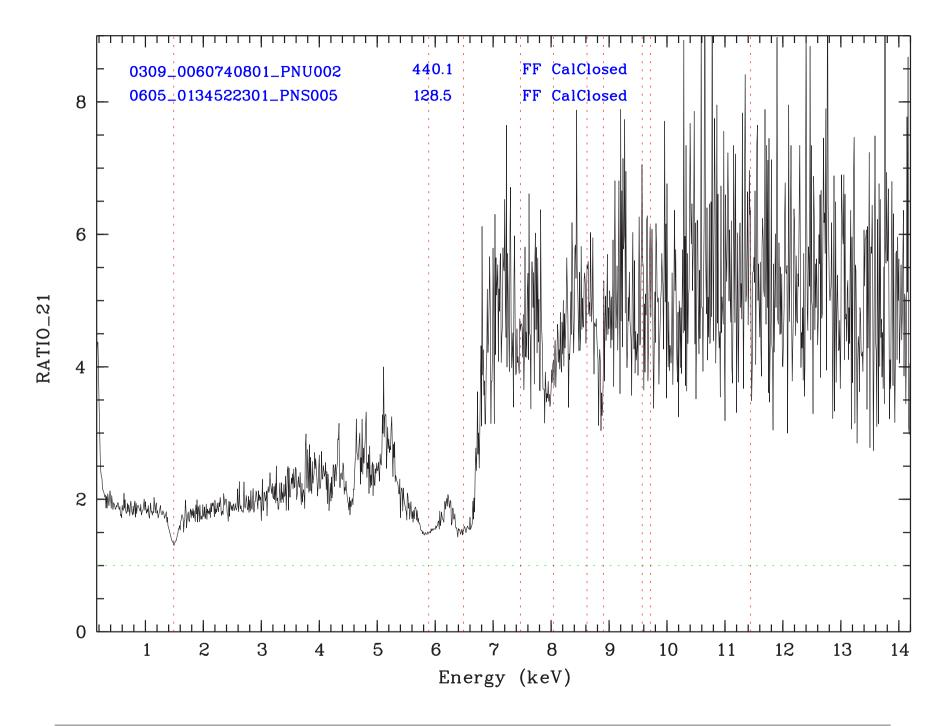


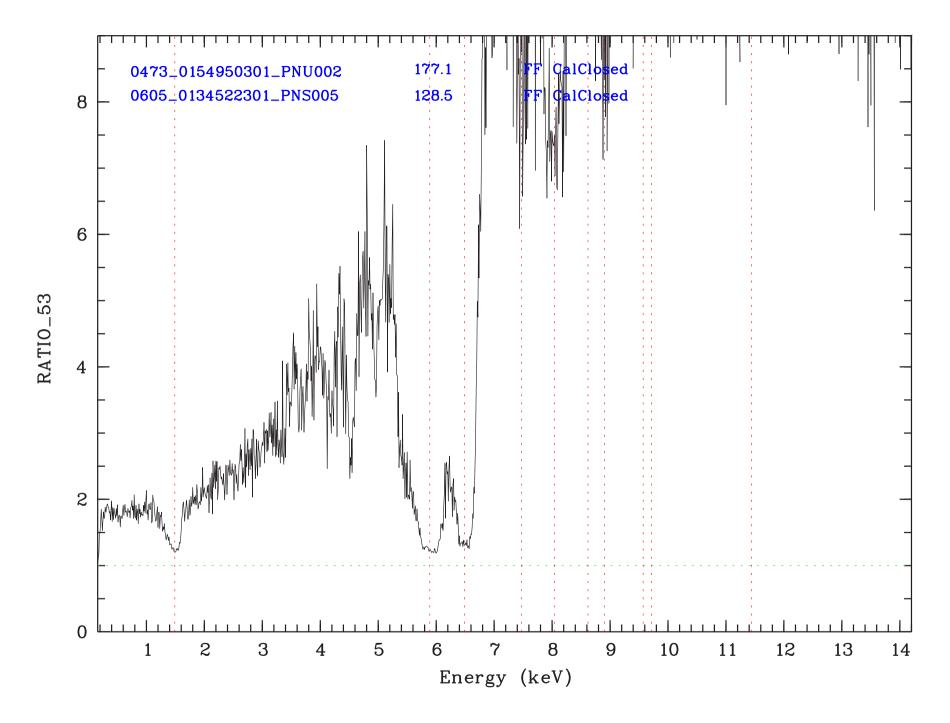
Ratio of spectra: 10 eV bins

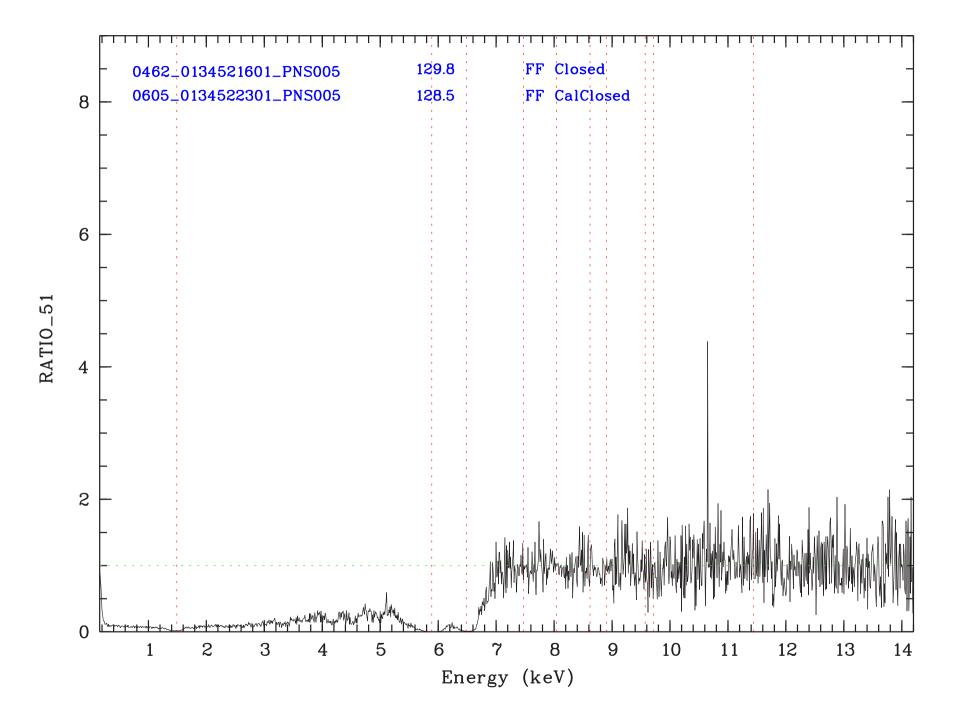


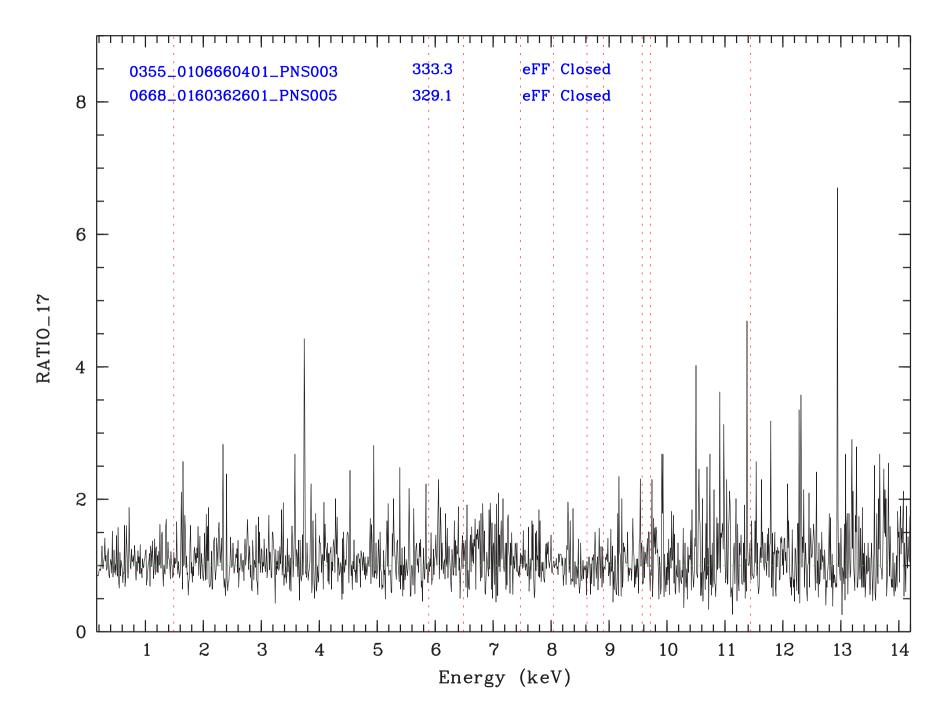
CalClosed (Rev.80) / Closed (Rev.59): cts/s/10eV identical above 7 keV

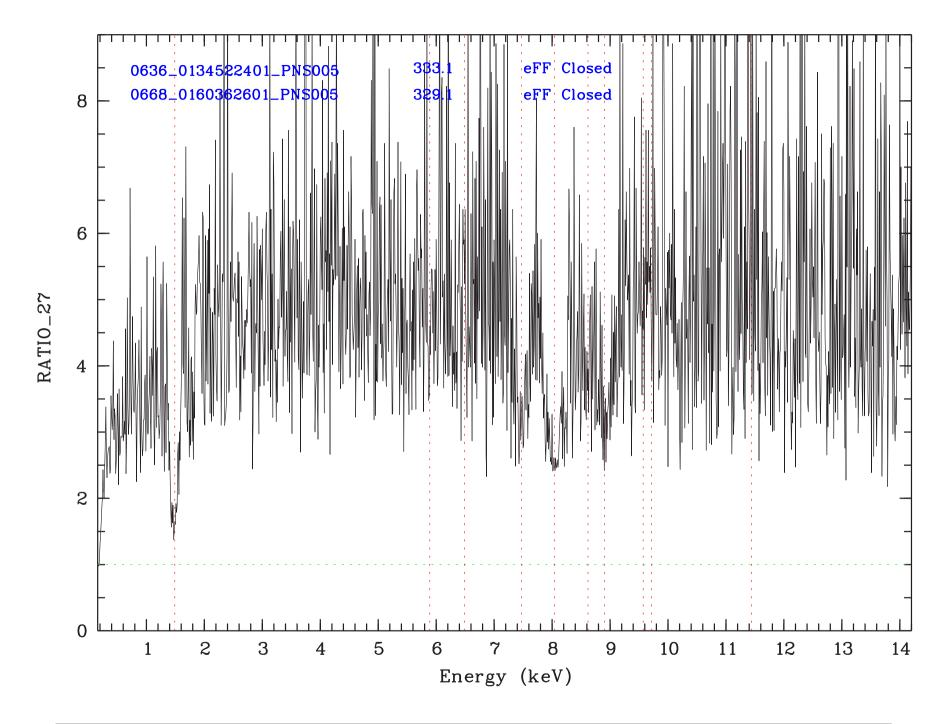


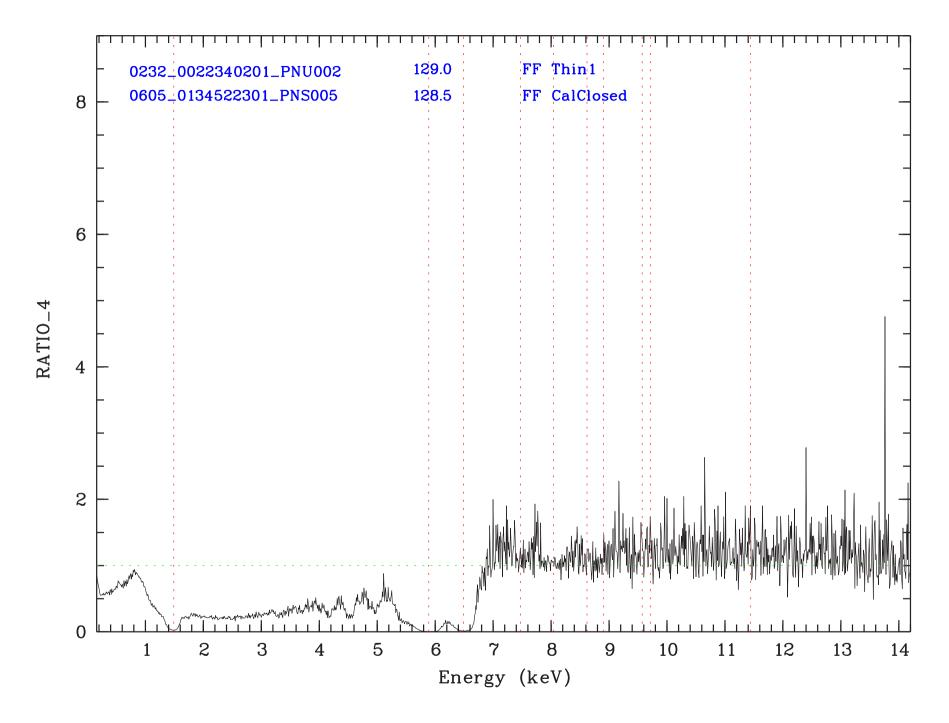


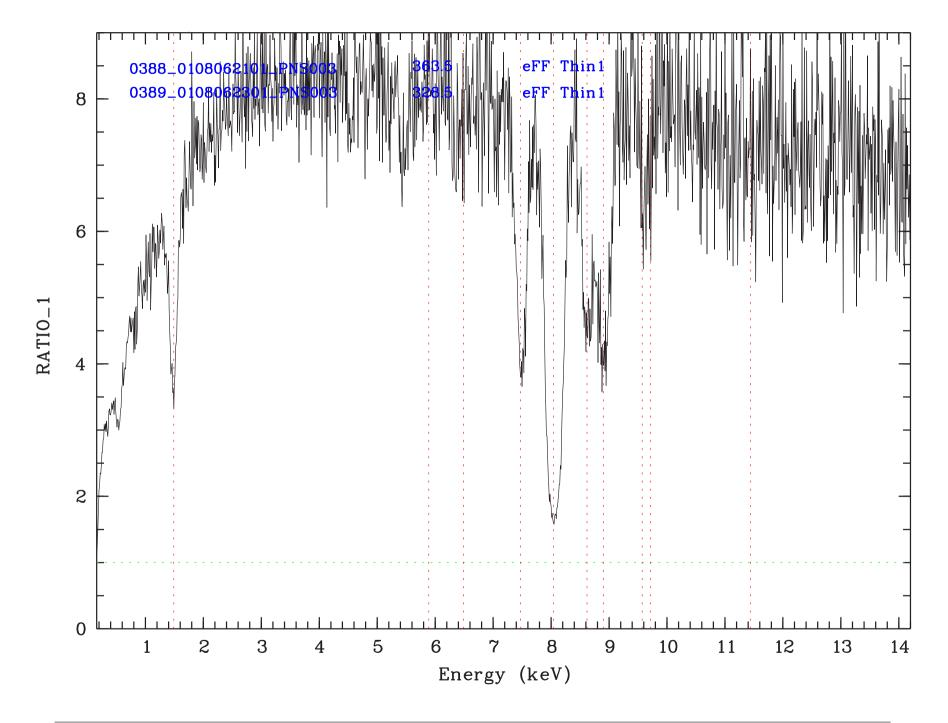




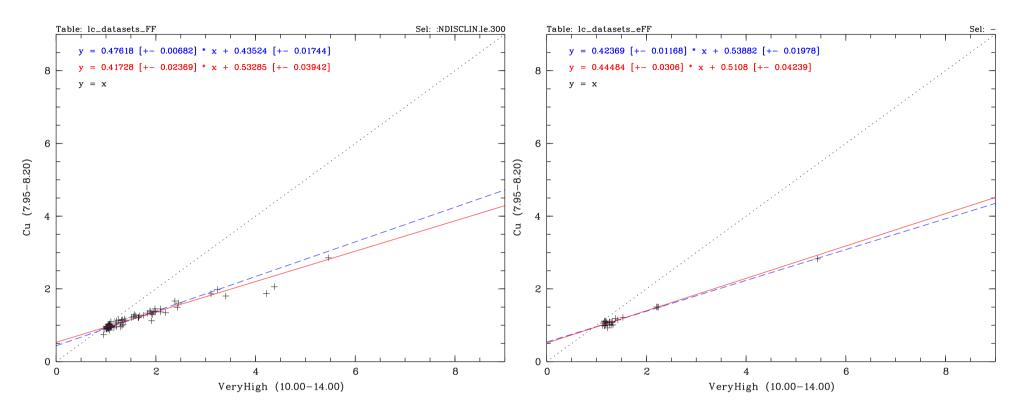








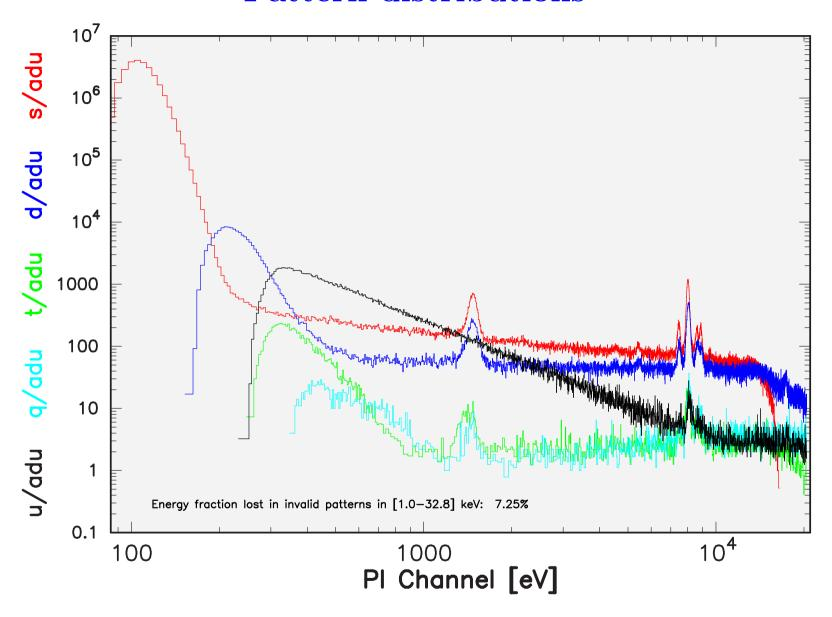
Background correlations: lines and continuum



high-energy continuum more increased than Cu line, i.e. below 1-to-1 dotted line: 1-to-1 correlation

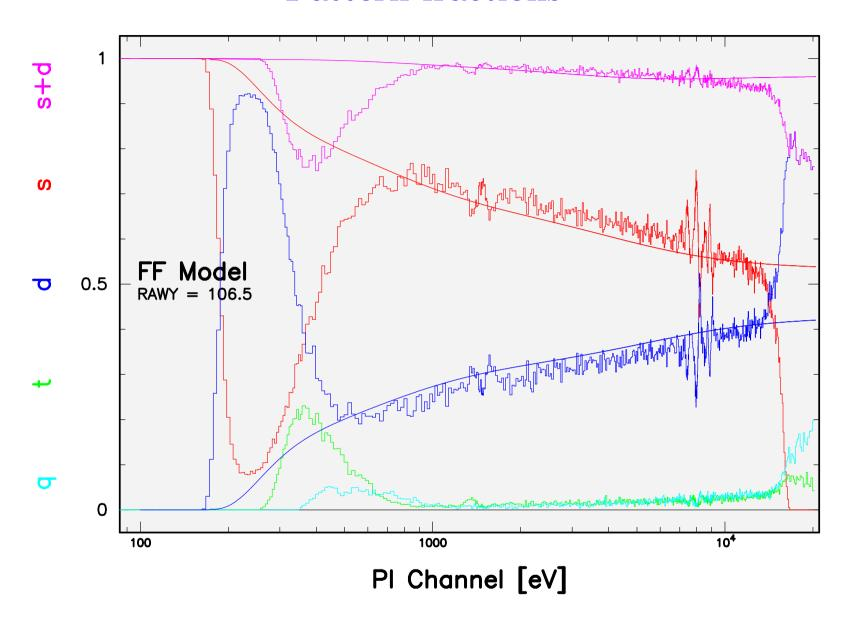
blue dashed line: all data used for linear regression red solid line: low-intensity data used for linear regression

Pattern distributions



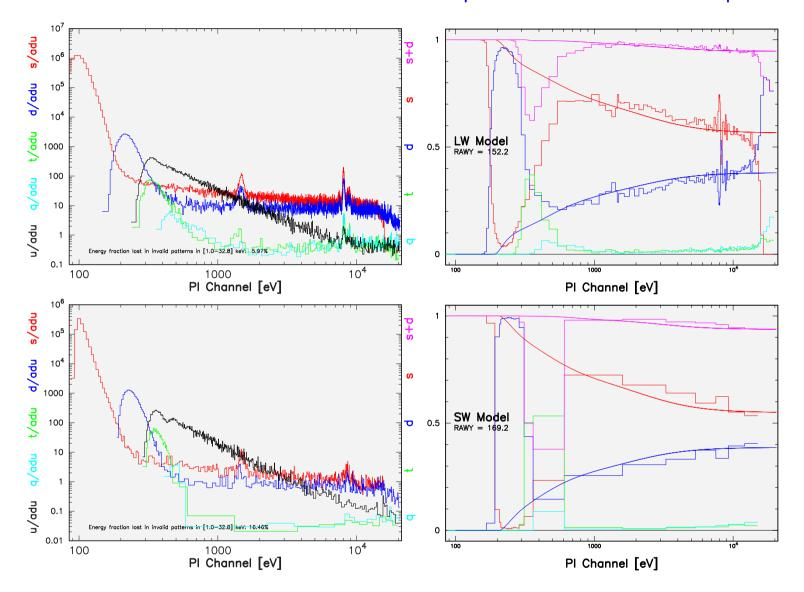
singles + doubles + triples + quadruples + invalid patterns

Pattern fractions



singles more abundant, doubles less abundant than for mirrored X-rays

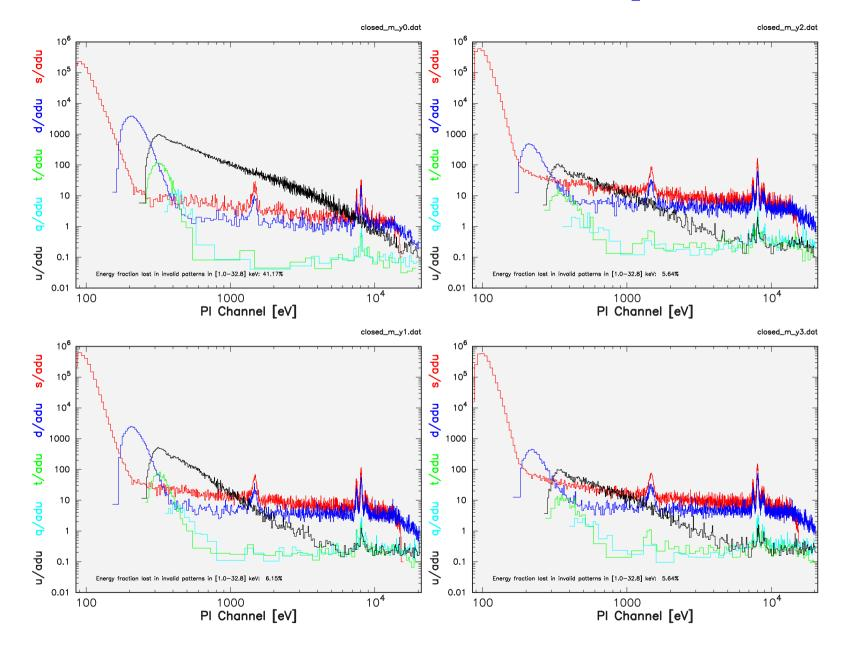
Pattern distribution + fraction: LW + SW modes



note the deficiency in Ni-K and Cu-K lines compared to FF/eFF mode because of the ventilation hole at the center

singles more abundant, doubles less abundant than for mirrored X-rays

Pattern distribution + fraction: FF spatial: close to CAMEX



labelled Y# with # = INT(RAWY/20) as for response matrices here: # = 0,1,2,3

EPIC-pn frame times for FF + eFF modes

Frame time parameter F1294: $FF \rightarrow eFF$ mode

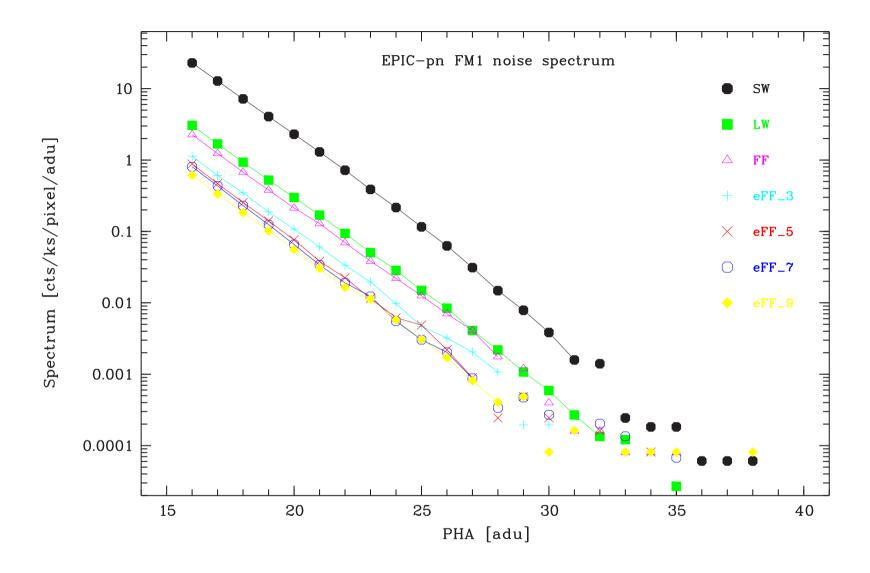
FF is special case of eFF mode: F1294 = 0:

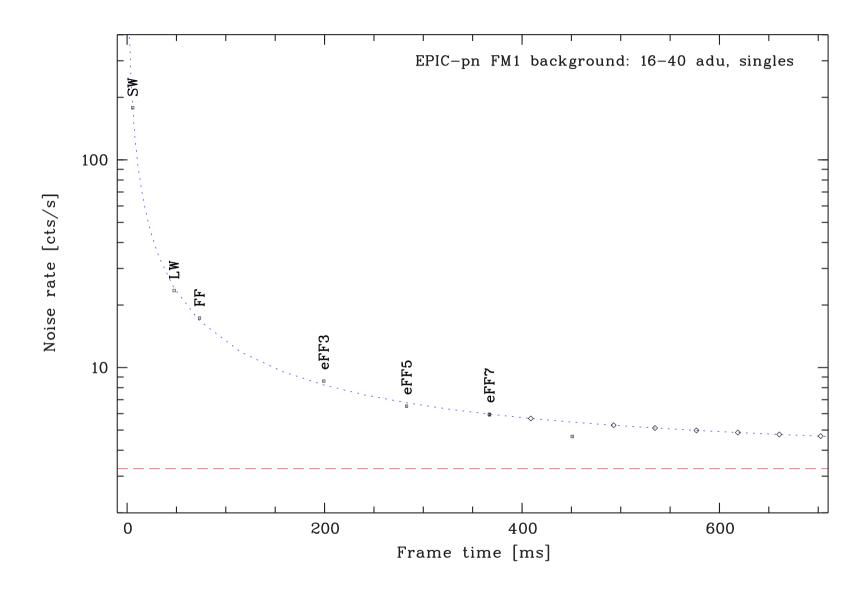
$$FT(eFF_{F1294}) = 73.36432 + F1294 \times 41.94304 [ms]$$

Mode	integration time [ms]	cycle time [ms]
$\overline{\mathbf{eFF}_0}$	68.702	73.36432
\mathbf{eFF}_3	194.531	199.19344
\mathbf{eFF}_5	278.417	283.07952
\mathbf{eFF}_7	362.303	366.96560
\mathbf{eFF}_9	446.190	450.85168
\mathbf{eFF}_{15}	697.848	702.50992

\mathbf{Mode}	cycle [ms]	data set	exposure [s]	counts	rate [cts/s]
$\overline{\mathbf{SW}}$	5.67176	HK040324.012	4793	854421	178.25 ± 0.19
${f LW}$	47.66464	HK040325.004	21766	510944	23.475 ± 0.033
\mathbf{FF}	73.36443	HK031029.001	3662	63365	17.301 ± 0.069
\mathbf{eFF}_3	199.19344	HK040407.013	3000	25817	8.605 ± 0.054
\mathbf{eFF}_5	283.07952	HK040420.002	3600	23456	6.515 ± 0.043
\mathbf{eFF}_7	366.96560	HK041014.005	1800	10637	5.910 ± 0.057
\mathbf{eFF}_7	366.96560	HK041014.005	2530	15086	5.962 ± 0.049

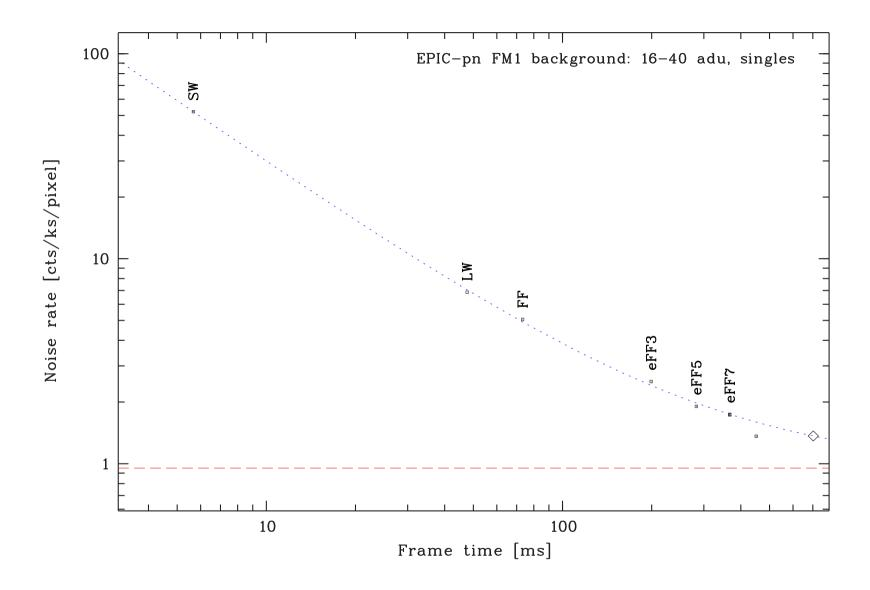
- CCDNR.eq.4 .and. PAT_TYP.eq.1
- PHA.ge.16 .and. PHA.le.40
- RAWX.ge.3 .and. RAWX.le.62
- RAWY.ge.139 .and. RAWY.le.198
- RAWX.ne.18 .and. RAWX.ne.39 .and. RAWX.ne.56
- .not. (RAWX.eq.61 .and. RAWY.eq.179)





$$ABS_RATE = C * (NUMBER_OF_READOUTS_PER_SECOND + B)$$


$$C = 0.9924 \pm 0.0030 \text{ [cts s}^{-1}], \ B = 3.28$$



ABS_RATE_PER_PIX =
$$D * (NUMBER_OF_READOUTS_PER_SECOND + B)$$

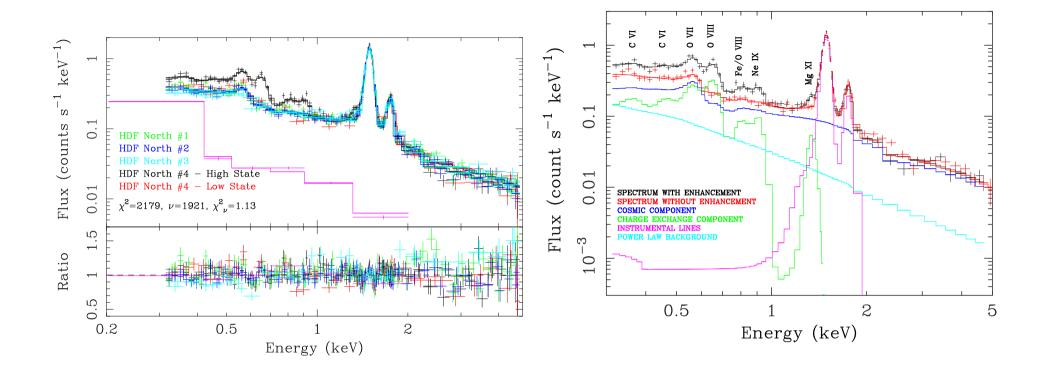
 $D = 0.2902 \pm 0.0007 \text{ [cts ks}^{-1} \text{ pixel}^{-1]}, B = 3.28$

Low-energy background (0.2 - 0.5 keV): doubles



- spatial inhomogeneities in RAWX direction
- enhanced intensity close to CAMEX
- recommended to use only singles below 0.5 keV as in pipeline processing and singles + doubles above 0.5 keV

EPIC-pn: solar wind charge exchange



Snowden, Collier & Kuntz 2004, ApJ 610, 1182

EPIC-pn: low-energy comments

- below 500 eV: PATTERN==0 (inhomogeneous PATTERN>0)
- above 500 eV: PATTERN<4
- CAMEX region has higher noise (e.g. MIPs)
- SAS task epreject to shift low-energy patches and to flag noise events
 - \rightarrow cleaner low-energy images, can go down to 120 eV (KOD, HB)
- a few columns in quadrants 0,1,2 show different gain compared to ground calibrations (KOD):
 - \rightarrow this too low gain in the CCF shifts the noise to too high energies
 - \rightarrow columns appear too bright (CCD1, CCD5)
 - quadrant 3 shows general gain scatter compared to ground calibrations
 - → will be corrected in EPN_ADUCONV.CCF (MS, KOD)
- epatplot now accepts background event file, e.g. Closed filter, to remove non-XRT X-rays from pattern distributions (sky background does not matter!)

EPIC-pn: soft proton background

- is vignetted
- has continuum spectrum
- is highly variable in intensity (and spectral slope)
- pattern distribution similar to genuine X-rays
- RMF different (escape peak): model (SM, SFS, SLS, KK) ?

EPIC-pn: out-of-time events

- Suggestion: produce OoT event files during XSA reprocessing (epchain)
- useful for low SB objects, very large targets, point sources in field, etc.
- OoT also affect out-of-FOV area
- pattern distribution same as for true X-rays
- problem: extra disk space
- idea: store only information different from original event file and provide script/tool to explode/implode OoT event file
- assumes that both event files have same number of events (RAWY, PI)
- does not work in the case of a threshold like 150 eV
- solution: run epreject and remove flagged events in both event files to reduce (combined) size?

Cosmic X-ray background

- SXRB [E < 2 keV] one can do simultaneous fit with ROSAT Survey (or ROSAT pointed data) (ftool, SLS)
- CXRB $[E>2\,\mathrm{keV}]$ use blank sky fields (with brighter sources excluded) to determine power-law